LM145,LM345

LM145 LM345 Negative Three Amp Regulator



Literature Number: SNOSBT1A



LM145/LM345 Negative Three Amp Regulator

General Description

The LM145 is a three-terminal negative regulator with a fixed output voltage of $-5\mathrm{V}$ and up to 3A load current capability. This device needs only one external component—a compensation capacitor at the output, making it easy to apply. Worst case guarantees on output voltage deviation due to any combination of line, load or temperature variation assure satisfactory system operation.

Exceptional effort has been made to make the LM145 immune to overload conditions. The regulator has current limiting which is independent of temperature, combined with thermal overload protection. Internal current limiting protects against momentary faults while thermal shutdown prevents junction temperatures from exceeding safe limits during prolonged overloads.

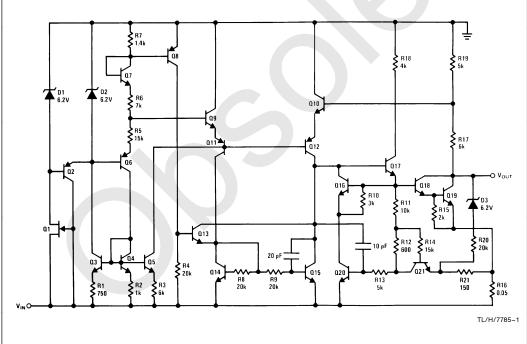
Although primarily intended for fixed output voltage applications, the LM145 may be programmed for higher output voltages with a simple resistive divider. The low quiescent drain current of the device allows this technique to be used with good regulation.

The LM145 comes in a hermetic TO-3 package rated at 25W. A reduced temperature range part LM345 is also available

Features

- Output voltage accurate to better than ±2%
- Current limit constant with temperature
- Internal thermal shutdown protection
- Operates with input-output voltage differential of 2.8V at full rated load over full temperature range
- Regulation guaranteed with 25W power dissipation
- 3A output current guaranteed
- Only one external component needed
- P⁺ Product Enhancement tested

Schematic Diagram



Absolute Maximum Ratings

If Military/Aerospace specified devices are required, please contact the National Semiconductor Sales Office/Distributors for availability and specifications. (Note 3)

Input Voltage 20V Input-Output Differential 20V

 Power Dissipation
 Internally Limited

 Operating Junction Temperature Range
 -55°C to +150°C

 LM145
 0°C to +125°C

 Storage Temperature Range
 -65°C to +150°C

 Lead Temperature (Soldering, 10 sec.)
 300°C

Electrical Characteristics (Note 1)

Parameter	Conditions	Limits						
		LM145			LM345			Units
		Min	Тур	Max	Min	Тур	Max	
Output Voltage	$T_j = 25$ °C, $I_{OUT} = 5$ mA, $V_{IN} = -7.5$	-5.1	-5.0	-4.9	-5.2	-5.0	-4.8	٧
Line Regulation (Note 2)	$\begin{array}{l} T_j = 25^{\circ}\text{C} \\ -20\text{V} \leq \text{V}_{\text{IN}} \leq -7.5\text{V} \end{array}$		5	15		5	25	mV
Load Regulation (Note 2)	$T_j = 25$ °C, $V_{IN} = -7.5$ V 5 mA $\leq I_{OUT} \leq 3$ A		30	75		30	100	mV
Output Voltage	$-20V \le V_{\text{IN}} \le -7.8V$ $5 \text{ mA} \le I_{\text{OUT}} \le 3A$ $P \le 25W$ $T_{\text{MIN}} \le T_{j} \le T_{\text{MAX}}$	-5.20		-4.80	-5.25		-4.75	V
Quiescent Current	$-20V \le V_{\text{IN}} \le -7.5V$ 5 mA $\le I_{\text{OUT}} \le 3A$		1.0	3.0		1.0	3.0	mA
Short Circuit Current	$V_{IN} = -7.5V, T_j = +25^{\circ}C$ $V_{IN} = -20V, T_j = +25^{\circ}C$		4 2	5.5 3.5		4 2	5.5 3.5	A A
Output Noise Voltage	$T_A=25^{\circ}C,C_L=4.7~\mu F$ 10 Hz $\leq f \leq$ 100 kHz		150			150		μV
Long Term Stability			5	50		5	50	mV
Thermal Resistance Junction to Case			2			2		°C/W

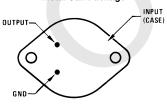
Note 1: Unless otherwise specified, these specifications apply: $-55^{\circ}\text{C} \le T_{j} \le +150^{\circ}\text{C}$ for the LM145 and $0^{\circ}\text{C} \le T_{j} \le +125^{\circ}\text{C}$ for the LM345. $V_{\text{IN}} = 7.5V$ and $V_{\text{IN}} = 5$ mA. Although power dissipation is internally limited, electrical specifications apply only for power levels up to 25W. For calculations of junction temperature rise due to power dissipation, use a thermal resistance of 35°C/W for the TO-3 with no heat sink. With a heat sink, use 2°C/W for junction to case thermal resistance.

Note 2: Regulation is measured at constant junction temperature. Changes in output voltage due to heating effects must be taken into account separately. To ensure constant junction temperature, pulse testing with a low duty cycle is used.

Note 3: Refer to RETS145K-5V for LM145K-5.0 military specifications.

Connection Diagram

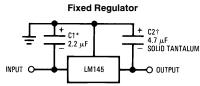
Metal Can Package



TL/H/7785-2

Bottom View
Order Number LM345K-5.0
See NS Package Number K02A
Order Number LM145K-5.0/883 or
SMD #5962-9064501
See NS Package Number K02C

Typical Applications

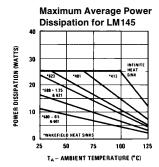


TL/H/7785-3

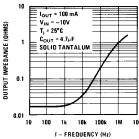
†Required for stability. For value given, capacitor must be solid tantalum. 50 μ F aluminum electrolytic may be substituted. Values given may be increased without limit.

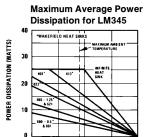
*Required if regulator is separated from filter capacitor. For value given, capacitor must be solid tantulum. 50 μF aluminum electrolytic may be substituted.

Typical Performance Characteristics

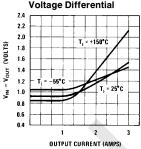


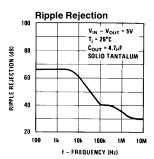
Output Impedance



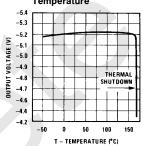


T_A - AMBIENT TEMPERATURE (°C) Minimum Input-Output Voltage Differential



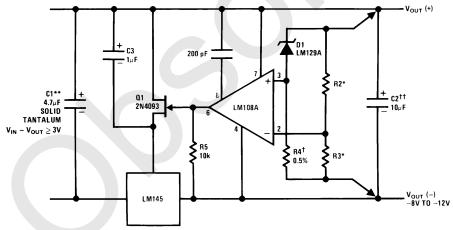


Output Voltage vs Temperature



TL/H/7785-4

Typical Applications (Continued)



TL/H/7785-5

Load and line regulation \leq 0.01%

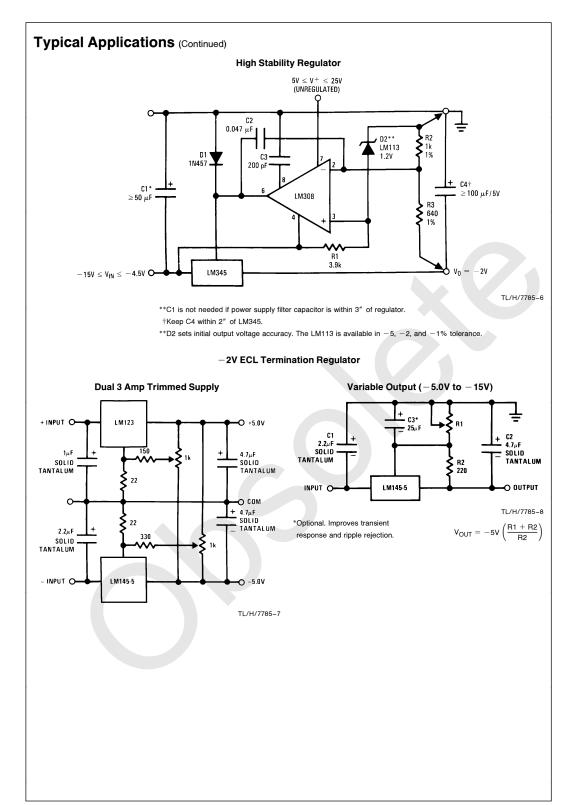
Temperature drift < 0.001%/C

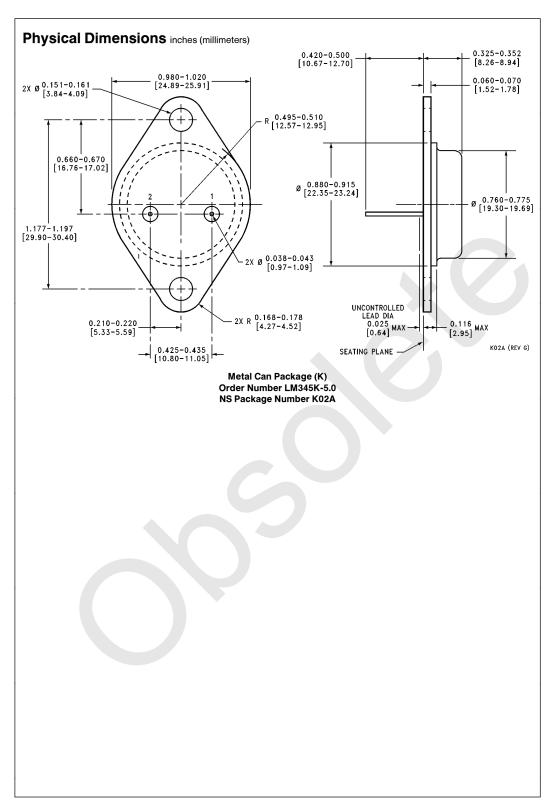
^{*}Select resistors to set output voltage. 1 ppm/C tracking suggested.

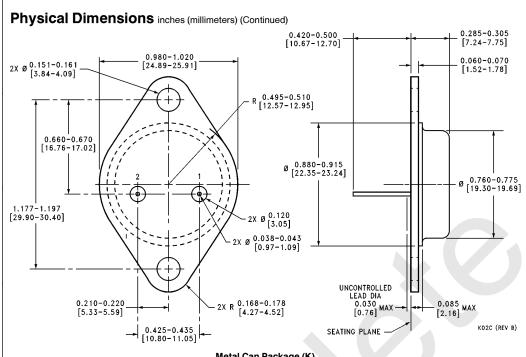
 $[\]ensuremath{^{**}\text{C1}}$ is not needed if power supply filter capacitor is within $3\ensuremath{^{\prime\prime}}$ of regulator.

 $[\]dagger \mbox{Determines}$ zener current. May be adjusted to minimize temperature drift.

^{††}Solid tantalum.







Metal Can Package (K) **Mil-Aero Products** Order Number LM145K-5.0/883 or SMD #5962-9064501 NS Package Number K02C

LIFE SUPPORT POLICY

NATIONAL'S PRODUCTS ARE NOT AUTHORIZED FOR USE AS CRITICAL COMPONENTS IN LIFE SUPPORT DEVICES OR SYSTEMS WITHOUT THE EXPRESS WRITTEN APPROVAL OF THE PRESIDENT OF NATIONAL SEMICONDUCTOR CORPORATION. As used herein:

- 1. Life support devices or systems are devices or systems which, (a) are intended for surgical implant into the body, or (b) support or sustain life, and whose failure to perform, when properly used in accordance with instructions for use provided in the labeling, can be reasonably expected to result in a significant injury to the user.
- 2. A critical component is any component of a life support device or system whose failure to perform can be reasonably expected to cause the failure of the life support device or system, or to affect its safety or effectiveness.



National Semiconductor National Semiconducto Corporation 1111 West Bardin Road Arlington, TX 76017 Tel: 1(800) 272-9959 Fax: 1(800) 737-7018

National Semiconductor Europe

Fax: (+49) 0-180-530 85 86 Fax: (+49) U-18U-35U oo oo Email: onjwge@tevm2.nsc.com Deutsch Tel: (+49) 0-180-530 85 85 English Tel: (+49) 0-180-532 78 32 Français Tel: (+49) 0-180-532 93 58 Italiano Tel: (+49) 0-180-534 16 80 **National Semiconductor** Hong Kong Ltd.
13th Floor, Straight Block,
Ocean Centre, 5 Canton Rd. Tsimshatsui, Kowloon Hong Kong Tel: (852) 2737-1600 Fax: (852) 2736-9960

National Semiconductor Japan Ltd.
Tel: 81-043-299-2309
Fax: 81-043-299-2408

IMPORTANT NOTICE

Texas Instruments Incorporated and its subsidiaries (TI) reserve the right to make corrections, modifications, enhancements, improvements, and other changes to its products and services at any time and to discontinue any product or service without notice. Customers should obtain the latest relevant information before placing orders and should verify that such information is current and complete. All products are sold subject to TI's terms and conditions of sale supplied at the time of order acknowledgment.

TI warrants performance of its hardware products to the specifications applicable at the time of sale in accordance with TI's standard warranty. Testing and other quality control techniques are used to the extent TI deems necessary to support this warranty. Except where mandated by government requirements, testing of all parameters of each product is not necessarily performed.

TI assumes no liability for applications assistance or customer product design. Customers are responsible for their products and applications using TI components. To minimize the risks associated with customer products and applications, customers should provide adequate design and operating safeguards.

TI does not warrant or represent that any license, either express or implied, is granted under any TI patent right, copyright, mask work right, or other TI intellectual property right relating to any combination, machine, or process in which TI products or services are used. Information published by TI regarding third-party products or services does not constitute a license from TI to use such products or services or a warranty or endorsement thereof. Use of such information may require a license from a third party under the patents or other intellectual property of the third party, or a license from TI under the patents or other intellectual property of TI.

Reproduction of TI information in TI data books or data sheets is permissible only if reproduction is without alteration and is accompanied by all associated warranties, conditions, limitations, and notices. Reproduction of this information with alteration is an unfair and deceptive business practice. TI is not responsible or liable for such altered documentation. Information of third parties may be subject to additional restrictions.

Resale of TI products or services with statements different from or beyond the parameters stated by TI for that product or service voids all express and any implied warranties for the associated TI product or service and is an unfair and deceptive business practice. TI is not responsible or liable for any such statements.

TI products are not authorized for use in safety-critical applications (such as life support) where a failure of the TI product would reasonably be expected to cause severe personal injury or death, unless officers of the parties have executed an agreement specifically governing such use. Buyers represent that they have all necessary expertise in the safety and regulatory ramifications of their applications, and acknowledge and agree that they are solely responsible for all legal, regulatory and safety-related requirements concerning their products and any use of TI products in such safety-critical applications, notwithstanding any applications-related information or support that may be provided by TI. Further, Buyers must fully indemnify TI and its representatives against any damages arising out of the use of TI products in such safety-critical applications.

TI products are neither designed nor intended for use in military/aerospace applications or environments unless the TI products are specifically designated by TI as military-grade or "enhanced plastic." Only products designated by TI as military-grade meet military specifications. Buyers acknowledge and agree that any such use of TI products which TI has not designated as military-grade is solely at the Buyer's risk, and that they are solely responsible for compliance with all legal and regulatory requirements in connection with such use.

TI products are neither designed nor intended for use in automotive applications or environments unless the specific TI products are designated by TI as compliant with ISO/TS 16949 requirements. Buyers acknowledge and agree that, if they use any non-designated products in automotive applications, TI will not be responsible for any failure to meet such requirements.

Following are URLs where you can obtain information on other Texas Instruments products and application solutions:

Products Applications

Audio www.ti.com/audio Communications and Telecom www.ti.com/communications **Amplifiers** amplifier.ti.com Computers and Peripherals www.ti.com/computers dataconverter.ti.com Consumer Electronics www.ti.com/consumer-apps **Data Converters DLP® Products** www.dlp.com **Energy and Lighting** www.ti.com/energy DSP dsp.ti.com Industrial www.ti.com/industrial Clocks and Timers www.ti.com/clocks Medical www.ti.com/medical Interface interface.ti.com Security www.ti.com/security

Logic Space, Avionics and Defense <u>www.ti.com/space-avionics-defense</u>

Power Mgmt power.ti.com Transportation and Automotive www.ti.com/automotive
Microcontrollers microcontroller.ti.com Video and Imaging www.ti.com/video

RFID <u>www.ti-rfid.com</u>
OMAP Mobile Processors www.ti.com/omap

Wireless Connectivity www.ti.com/wirelessconnectivity

TI E2E Community Home Page <u>e2e.ti.com</u>