TOSHIBA BIPOLAR DIGITAL INTEGRATED CIRCUIT SILICON MONOLITHIC

TA8021S

TRIPLE VOLTAGE SENSOR

The TA8021S is an IC designed for automotive lamp failure detection. When a lamp failure occurs, it detects the resulting lamp current change from the voltage across the detection resistor Rs.

It has a reference voltage characterized by high accuracy and small temperature drift as well as a voltage comparator. It is also designed to compensate for lamp current changes due to supply voltage variations.

It consists of three circuits which are supplied with power from separate pins.

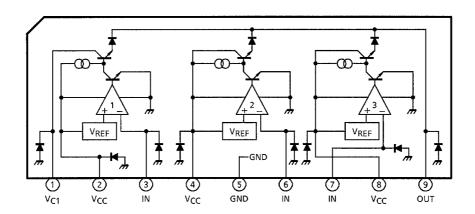
SIP9-P-2.54A

Weight: 0.92 g (typ.)

FEATURES

- Three circuits served by separate power supplies
- High-performance input amplifier incorporated
- Reference voltage characterized by small temperature drift
- Built-in circuit which compensates for lamp voltage characteristic variations
- Operating temperature : -40 to 85°C
- Plastic SIP-9 pin

BLOCK DIAGRAM AND PIN LAYOUT



PIN DESCRIPTION

PIN No.	SYMBOL	DESCRIPTION
1	V _{C1}	Power supply pin dedicated to the output transistor in circuit 1. Since it is connected to V_{CC} outside the IC, influence of output on / off on the detection voltage is low so that failure involving four lamps and other failures can be accurately detected.
2, 4, 8	V _{CC}	Power supply pin for the IC. High accuracy is assured under the condition of V_{CC} = 8 to 16V.
3, 6, 7	IN	Detection pin which leads to a differential input circuit consisting of an NPN transistor.
9	OUT	NPN source output pin. The output is the wired OR of three circuits. This means that the output is used in common to the three circuits.
5	GND	Grounded

(Note: Operation mode)

Input Voltage	Output Mode			
V _{IN} > V _{TH}	LOW			
V _{IN} < V _{TH}	HIGH			

MAXIMUM RATINGS (Ta = 25°C)

CHARACTERISTIC	SYMBOL	RATING	UNIT	
Supply Voltage	V _{CC}	30	٧	
Power Dissipation	P _D	500	mW	
Output Current	lout	-20	mA	
Input Voltage	V _{IN}	V _{CC}	>	
Operating Temperature	T _{opr}	-40~85	°C	
Storage Temperature	T _{stg}	-55~150	°C	
Lead Temperaturte-time	T _{sol}	260 (10s)	°C	

ELECTRICAL CHARACTERISTICS (V_{CC} = 12V, Ta = -40 to 85°C)

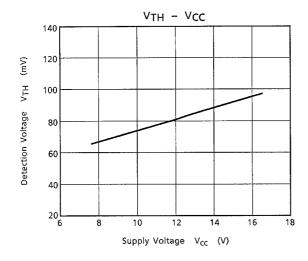
CHARACTERISTIC	SYMBOL	PIN	TEST CIR- CUIT	TEST CONDITION	MIN.	TYP.	MAX.	UNIT
Operating Voltage	V_{CC}		_		8	_	16	V
Currnt Consumption	I _{CC}	V _{C1} , V _{CC}	_	V _{CC} = 12V, V _{IN} = 12V	_	_	10	mA
Output Voltage	V _{OUT}	OUT	_	R _L = 1kΩ(Note)	_	_	2.5	V
Leakage Current	I _{LEAK}	OUT	_	V _{OUT} = 0V	-10	_	_	μA
Input Current	I _{IN}	IN	_	V _{CC} = 12V, V _{IN} = 12V	_	_	10	μA
	V _{TH}	IN	_	V _{CC} = 9V	60	70	80	mV
Detection Voltage	ΔV _{TH}		_	V _{TH} (V _{CC} = 16V) / V _{TH} (V _{CC} = 9V)	1.32	1.36	1.40	
	ΔV _{TH} / ΔΤ		_		-40	_	40	μV / °C

2

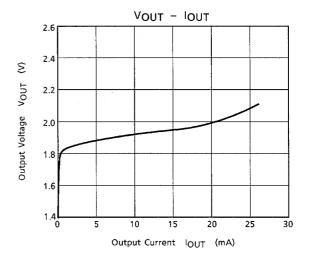
Note : V_{CC} - V_{OUT}

TYPICAL CHARACTERISTICS

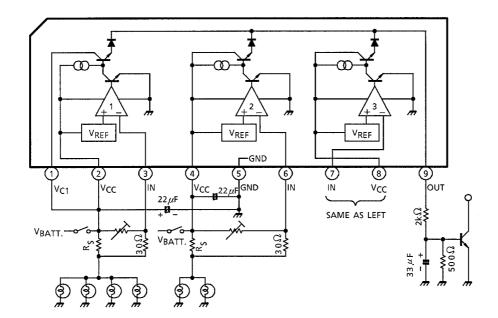
(1) Detection Voltage Characteristic (V_{TH})



(2) Output Voltage Characteristic (V_{OUT})



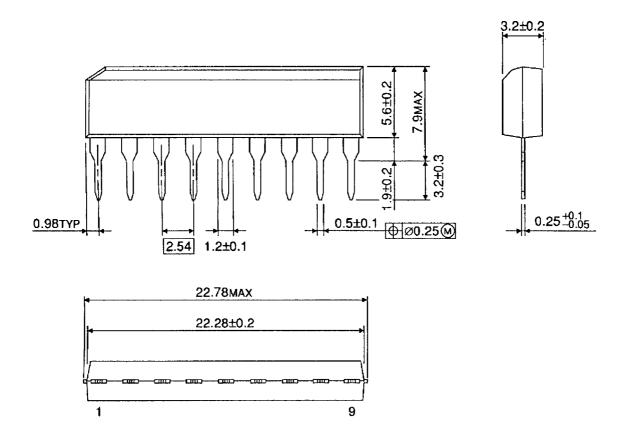
EXAMPLE OF APPLICATION CIRCUIT



3

PACKAGE DIMENSIONS

SIP9-P-2.54A Unit: mm



4

Weight: 0.92g (Typ.)

RESTRICTIONS ON PRODUCT USE

000707EAA_S

- TOSHIBA is continually working to improve the quality and reliability of its products. Nevertheless, semiconductor devices in general can malfunction or fail due to their inherent electrical sensitivity and vulnerability to physical stress. It is the responsibility of the buyer, when utilizing TOSHIBA products, to comply with the standards of safety in making a safe design for the entire system, and to avoid situations in which a malfunction or failure of such TOSHIBA products could cause loss of human life, bodily injury or damage to property. In developing your designs, please ensure that TOSHIBA products are used within specified operating ranges as set forth in the most recent TOSHIBA products specifications. Also, please keep in mind the precautions and conditions set forth in the "Handling Guide for Semiconductor Devices," or "TOSHIBA Semiconductor Reliability Handbook" etc..
- The information contained herein is presented only as a guide for the applications of our products. No
 responsibility is assumed by TOSHIBA CORPORATION for any infringements of intellectual property or other
 rights of the third parties which may result from its use. No license is granted by implication or otherwise under
 any intellectual property or other rights of TOSHIBA CORPORATION or others.
- The information contained herein is subject to change without notice.