
The TDA 6060 device combines a digitally programmable phase locked loop (PLL), with a multistandard video modulator and a programmable sound FM and AM modulator.



# **Potential Applications**

- Analog set-top box
- Digital set-top box
- All modulator modules
- VCR (3 in 1 Tuner)

### **Features**

- Rf-frequencies 30...950 MHz with adapted oscillator tank circuit
- Frequency increment 250 kHz
- Clamped video input with peak white level detection for I<sup>2</sup>C-Bus controlled gain setting
- 4 programmable sound carriers: 4.5 MHz, 5.5 MHz, 6 MHz (FM only), 6.5 MHz (FM and AM)
- I<sup>2</sup>C control of video gain, video modulation depth, picture/ sound carrier ratio and audio modulation

- Symmetrical modulator output
- Fast I<sup>2</sup>C-Bus mode possible
- 1 high current switch outputs
- 5-level-A/D converter
- Lock-in flag
- Power-down flag
- Package P-TSSOP-28-1
- 5 V supply voltage

# **Price Projection**

- Standard price list
- For Key and Focus accounts or high volumes you may contact your regional Infineon sales partner

## **Development and Support Tools**

- Evaluation Board TDA 6060
- I<sup>2</sup>C-Bus-Interface and DOS or Windows 3.11 control software

Features	Benefits
Multistandard	One modulator for all sets (worlwide use)
Few external components	No sound tank circuit
Switchable charge pump current of sound PLL	Fast setting of sound carrier frequency by high current (x5) charge pump mode
4 programmable chip addresses	Up to four 4 devices in one bus
Output port for sensitivity switch	No slide switch
Clipping flag	Enables automatic setting of video gain
Input for 2nd sound carrier	Stereo (NICAM) possible

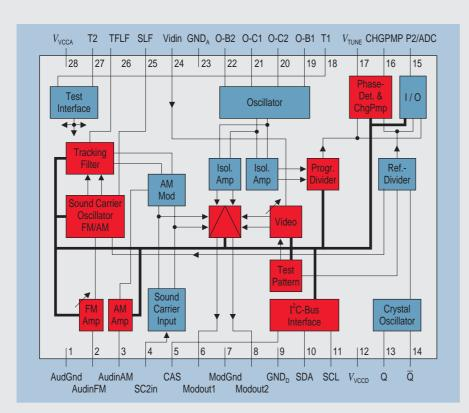
## **Packing**

Туре	Ordering Code	Package
TDA 6060XS	Q67007-A5224	P-TSSOP-28-1
TDA 6060G	Q67037-A1047	P-TSSOP-28-1

# TDA 6 0 6 0 XS, - G

Multistandard Modulator with PLL



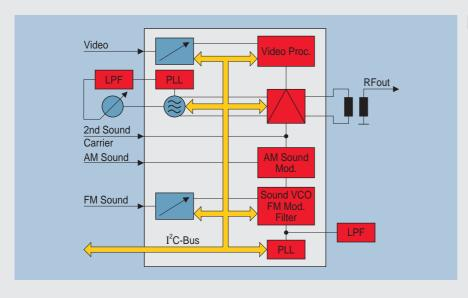


# **Block Diagram**

Documentation	Date of Issue/Version
Specification	5/2000
Application	5/99
Articles/Press Releases  – Electronik-Praxis  – Radio/Fernsehen/Elektronik  – Markt & Technik	8/97 9/97 10/97

**Availability** 

ES available; Mass Production status



# **Basic Functions**

How to reach us: http://www.infineon.com

Published by Infineon Technologies AG, Bereich Kommunikation, St.-Martin-Strasse 53, D-81541 München

© Infineon Technologies AG 2000. All Rights Reserved.

### Attention please

The information herein is given to describe certain components and shall not be considered as warranted characteristics.

Terms of delivery and rights to technical change reserved.

We hereby disclaim any and all warranties, including but not limited to warranties of non-infringement, regarding circuits, descriptions and charts stated herein.

Infineon Technologies is an approved CECC manufacturer.

### Information

For further information on technology, delivery terms and conditions and prices please contact your nearest Infineon Technologies Office in Germany or our Infineon Technologies Representatives worldwide.

### Varnings

Due to technical requirements components may contain dangerous substances. For information on the types in question please contact your nearest Infineon Technologies Office.

Infineon Technologies Components may only be used in lifesupport devices or systems with the express written approval of Infineon Technologies, if a failure of such components can reasonably be expected to cause the failure of that life-support device or system, or to affect the safety or effectiveness of that device or system. Life support devices or systems are intended to be implanted in the human body, or to support and/or maintain and sustain and/or protect human life. If they fail, it is reasonable to assume that the health of the user or other persons may be endangered.