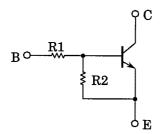
TOSHIBA Transistor Silicon NPN Epitaxial Type (PCT Process)

# RN1107,RN1108,RN1109

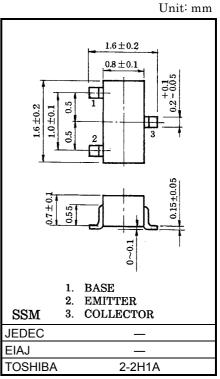
Switching, Inverter Circuit, Interface Circuit And Driver Circuit Applications

- With built-in bias resistors.
- Simplify circuit design
- Reduce a quantity of parts and manufacturing process
- Complementary to RN2107~2109

#### **Equivalent Circuit and Bias Resistor Values**



Type No.	R1 (kΩ)	R2 (kΩ)
RN1107	10	47
RN1108	22	47
RN1109	47	22



Weight: 2.4mg

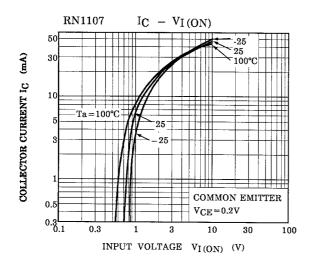
### **Maximum Ratings (Ta = 25°C)**

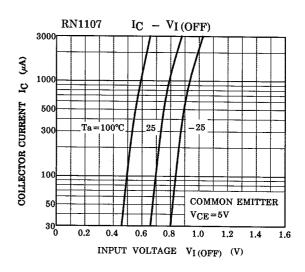
Characteristic		Symbol	Rating	Unit	
Collector-base voltage	RN1107~1109	$V_{CBO}$	50	V	
Collector-emitter voltage	RN1107~1109	V <sub>CEO</sub>	50	V	
	RN1107		6		
Emitter-base voltage	RN1108	$V_{EBO}$	7	V	
	RN1109		15		
Collector current	RN1107~1109	I <sub>c</sub>	100	mA	
Collector power dissipation	RN1107~1109	P <sub>c</sub>	100	mW	
Junction temperature	RN1107~1109	Tj	150	°C	
Storage temperature range	RN1107~1109	T <sub>stg</sub>	-55~150	°C	

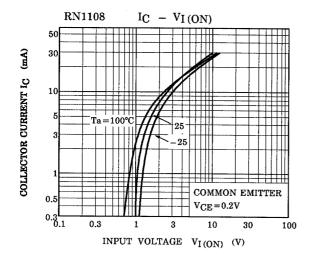
## Electrical Characteristics (Ta = 25°C)

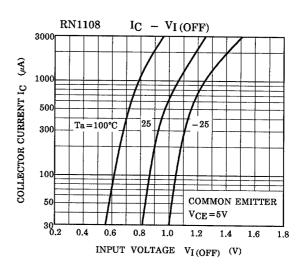
Characteris	stic	Symbol	Test Circuit	Test Condition	Min	Тур.	Max	Unit
Collector cut-off current	RN1107~1109	I <sub>CBO</sub>	_	V <sub>CB</sub> = 50V, I <sub>E</sub> = 0	_	_	100	nA
	RN1107~1109	I <sub>CEO</sub>	_	V <sub>CE</sub> = 50V, I <sub>B</sub> = 0	_	_	500	nA
	RN1107		_	V <sub>EB</sub> = 6V, I <sub>C</sub> = 0	0.081	_	0.15	
Emitter cut-off current	RN1108	I <sub>EBO</sub>	_	V <sub>EB</sub> = 7V, I <sub>C</sub> = 0	0.078	_	0.145	mA
	RN1109		_	V <sub>EB</sub> = 15V, I <sub>C</sub> = 0	0.167	_	0.311	
	RN1107		_		80	_	_	
DC current gain	RN1108	$h_{FE}$	_	V <sub>CE</sub> = 5V, I <sub>C</sub> = 10mA	80	_	_	_
	RN1109		_		70	_	_	
Collector-emitter saturation voltage	RN1107~1109	V <sub>CE</sub> (sat)	_	I <sub>C</sub> = 5mA, I <sub>B</sub> = 0.25mA	_	0.1	0.3	V
	RN1107		_		0.7	_	1.8	
Input voltage (ON)	RN1108	V <sub>I (ON)</sub>	_	V <sub>CE</sub> = 0.2V, I <sub>C</sub> = 5mA	1.0	_	2.6	٧
	RN1109		_		2.2	_	5.8	
	RN1107		_		0.5	_	1.0	
Input voltage (OFF)	RN1108	V <sub>I (OFF)</sub>	_	V <sub>CE</sub> = 5V, I <sub>C</sub> = 0.1mA	0.6	_	1.16	V
	RN1109		_		1.5	_	2.6	
Translation frequency	RN1107~1109	f <sub>T</sub>	_	V <sub>CE</sub> =10V, I <sub>C</sub> = 5mA	_	250		MHz
Collector output capacitance	RN1107~1109	C <sub>ob</sub>	_	V <sub>CB</sub> = 10V, I <sub>E</sub> = 0, f = 1MHz	_	3	6	pF
	RN1107		_		7	10	13	
Input Resistor	RN1108	R1	_	_	15.4	22	28.6	kΩ
	RN1109		_		32.9	47	61.1	
	RN1107		_		0.191	0.213	0.232	
Resistor Ratio	RN1108	R1/R2	_	_	0.421	0.468	0.515	_
	RN1109		_		1.92	2.14	2.35	

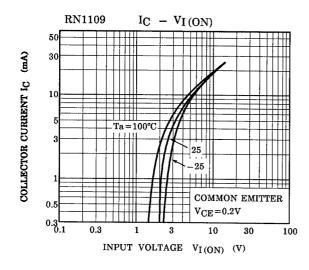
2 2001-06-07

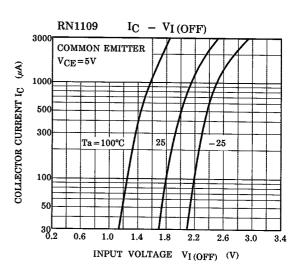


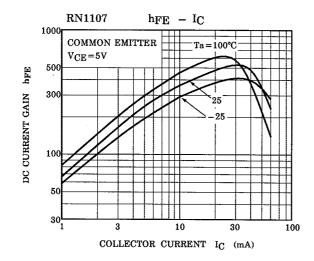


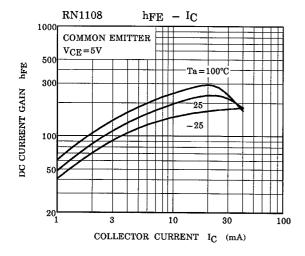


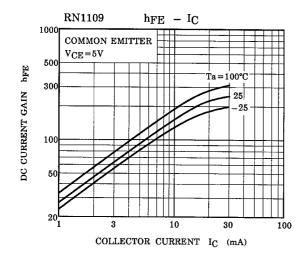












Type Name	Marking
RN1107	Type Name  X H
RN1108	Type Name
RN1109	Type Name  X J

5 2001-06-07

#### RESTRICTIONS ON PRODUCT USE

000707EAA

- TOSHIBA is continually working to improve the quality and reliability of its products. Nevertheless, semiconductor devices in general can malfunction or fail due to their inherent electrical sensitivity and vulnerability to physical stress. It is the responsibility of the buyer, when utilizing TOSHIBA products, to comply with the standards of safety in making a safe design for the entire system, and to avoid situations in which a malfunction or failure of such TOSHIBA products could cause loss of human life, bodily injury or damage to property. In developing your designs, please ensure that TOSHIBA products are used within specified operating ranges as set forth in the most recent TOSHIBA products specifications. Also, please keep in mind the precautions and conditions set forth in the "Handling Guide for Semiconductor Devices," or "TOSHIBA Semiconductor Reliability Handbook" etc..
- The TOSHIBA products listed in this document are intended for usage in general electronics applications (computer, personal equipment, office equipment, measuring equipment, industrial robotics, domestic appliances, etc.). These TOSHIBA products are neither intended nor warranted for usage in equipment that requires extraordinarily high quality and/or reliability or a malfunction or failure of which may cause loss of human life or bodily injury ("Unintended Usage"). Unintended Usage include atomic energy control instruments, airplane or spaceship instruments, transportation instruments, traffic signal instruments, combustion control instruments, medical instruments, all types of safety devices, etc.. Unintended Usage of TOSHIBA products listed in this document shall be made at the customer's own risk.
- The information contained herein is presented only as a guide for the applications of our products. No
  responsibility is assumed by TOSHIBA CORPORATION for any infringements of intellectual property or other
  rights of the third parties which may result from its use. No license is granted by implication or otherwise under
  any intellectual property or other rights of TOSHIBA CORPORATION or others.
- The information contained herein is subject to change without notice.