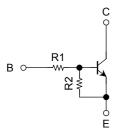
TOSHIBA Transistor Silicon NPN Epitaxial Type (PCT process) (Bias Resistor built-in Transistor)

RN1967FE,RN1968FE,RN1969FE

Switching, Inverter Circuit, Interface Circuit and Driver Circuit Applications.

- Two devices are incorporated into an Extreme-Super-Mini (6 pin) package.
- Incorporating a bias resistor into a transistor reduces parts count. Reducing the parts count enable the manufacture of ever more compact equipment and save assembly cost.
- Complementary to RN2967FE~RN2969FE

Equivalent Circuit and Bias Resistor Values



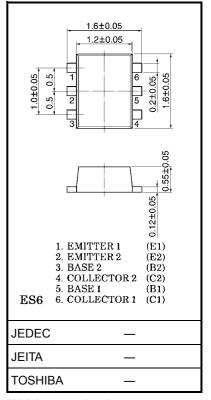
Type No.	R1 (kΩ)	R2 (kΩ)
RN1967FE	10	47
RN1968FE	22	47
RN1969FE	47	22

Maximum Ratings (Ta = 25°C) (Q1, Q2 common)

Characteristics		Symbol	Rating	Unit	
Collector-base voltage		V _{CBO}	50	V	
Collector-emitter voltage		V _{CEO}	50	V	
Emitter-base voltage	RN1967FE		6	٧	
	RN1968FE	V_{EBO}	7		
	RN1969FE		15		
Collector current		IC	100	mA	
Collector power dissipation		P _C (Note)	100	mW	
Junction temperature		Tj	150	°C	
Storage temperature range		T _{stg}	-55~150	°C	

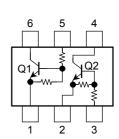
Note: Total rating

Unit: mm



Weight: g (typ.)

Equivalent Circuit (top view)

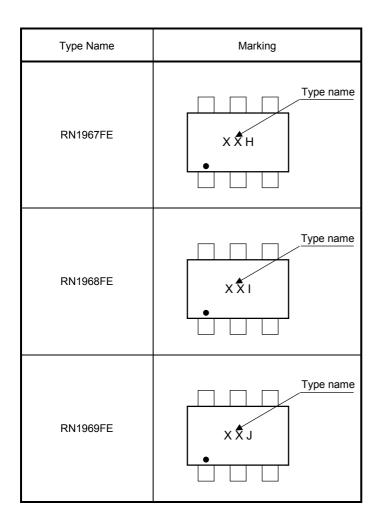




Electrical Characteristics (Ta = 25°C) (Q1, Q2 common)

Characteristics		Symbol	Test Condition	Min	Тур.	Max	Unit
		I _{CBO}	V _{CB} = 50 V, I _E = 0	_		100	
Collector cut-off current	RN1967FE~1969FE		$V_{CF} = 50 \text{ V}, I_{B} = 0$			500	nA
	DN4067FF	I _{CEO}	92 . 2	0.004			
Emitter cut-off current	RN1967FE		V _{EB} = 6 V, I _C = 0	0.081		0.15	mA
	RN1968FE	I _{EBO}	$V_{EB} = 7 \text{ V}, I_{C} = 0$	0.078		0.145	
	RN1969FE		$V_{EB} = 15 \text{ V}, I_{C} = 0$	0.167	_	0.311	
DC current gain	RN1967FE		$V_{CE} = 5 \text{ V}, I_{C} = 10 \text{ mA}$	80	—	_	
	RN1968FE	h _{FE}		80		_	
	RN1969FE			70	_		
Collector-emitter saturation voltage	RN1967FE~1969FE	V _{CE (sat)}	$I_C = 5 \text{ mA},$ $I_B = 0.25 \text{ mA}$	_	0.1	0.3	V
Input voltage (ON)	RN1967FE		$V_{CE} = 0.2 \text{ V}, I_{C} = 5 \text{ mA}$	0.7	_	1.8	٧
	RN1968FE	V _{I (ON)}		1.0	_	2.6	
	RN1969FE			2.2	_	5.8	
Input voltage (OFF)	RN1967FE		V _{CE} = 5 V, I _C = 0.1 mA	0.5	_	1.0	V
	RN1968FE	V _{I (OFF)}		0.6	_	1.16	
	RN1969FE			1.5	_	2.6	
Transition frequency	RN1967FE~1969FE	f _T	$V_{CE} = 10 \text{ V}, I_{C} = 5 \text{ mA}$		250	_	MHz
Collector output capacitance	RN1967FE~1969FE	C _{ob}	V _{CB} = 10 V, I _E = 0, f = 1 MHz	_	3	6	pF
Input resistor	RN1967FE		_	7	10	13	kΩ
	RN1968FE	R1		15.4	22	28.6	
	RN1969FE			32.9	47	61.1	
Resistor ratio	RN1967FE		_	0.191	0.2	0.232	
	RN1968FE	R1/R2		0.421	0.468	0.515	
	RN1969FE			1.92	2.14	2.35	

2



3

RESTRICTIONS ON PRODUCT USE

000707EAA

- TOSHIBA is continually working to improve the quality and reliability of its products. Nevertheless, semiconductor devices in general can malfunction or fail due to their inherent electrical sensitivity and vulnerability to physical stress. It is the responsibility of the buyer, when utilizing TOSHIBA products, to comply with the standards of safety in making a safe design for the entire system, and to avoid situations in which a malfunction or failure of such TOSHIBA products could cause loss of human life, bodily injury or damage to property.
 In developing your designs, please ensure that TOSHIBA products are used within specified operating ranges as set forth in the most recent TOSHIBA products specifications. Also, please keep in mind the precautions and conditions set forth in the "Handling Guide for Semiconductor Devices," or "TOSHIBA Semiconductor Reliability Handbook" etc..
- The TOSHIBA products listed in this document are intended for usage in general electronics applications (computer, personal equipment, office equipment, measuring equipment, industrial robotics, domestic appliances, etc.). These TOSHIBA products are neither intended nor warranted for usage in equipment that requires extraordinarily high quality and/or reliability or a malfunction or failure of which may cause loss of human life or bodily injury ("Unintended Usage"). Unintended Usage include atomic energy control instruments, airplane or spaceship instruments, transportation instruments, traffic signal instruments, combustion control instruments, medical instruments, all types of safety devices, etc.. Unintended Usage of TOSHIBA products listed in this document shall be made at the customer's own risk.
- The information contained herein is presented only as a guide for the applications of our products. No
 responsibility is assumed by TOSHIBA CORPORATION for any infringements of intellectual property or other
 rights of the third parties which may result from its use. No license is granted by implication or otherwise under
 any intellectual property or other rights of TOSHIBA CORPORATION or others.
- The information contained herein is subject to change without notice.